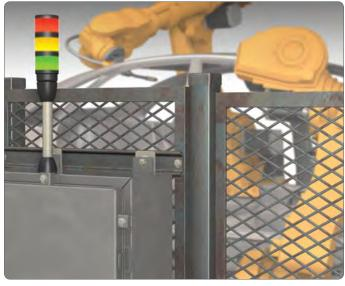
Signal Tower Lights

Multi-segment LED tower lights give machines a voice, conveying critical information in a clear, visual manner. AC and DC voltage, fourteen color options, six audible alarm styles, multiple intensity levels, three connection types and optional wireless or IO-Link communication give almost limitless possibilities in both preassembled and field configured units.

Selection Guide

			Tower Lights		Ţ
Page	48	52	54	56	58
Family Name	TL70	TL50	TL50C	TL50BL	CL50
DC or AC Power	AC or DC	AC or DC	AC or DC	AC or DC	AC or DC
Audible Options					
Daylight Visible					
Segment Diameter (mm)	70	50	50	50	50
Mounting Hole Diameter (mm)	30	30	30	30	30
Multiple Colors per Light Segment	\bigcirc	\bigcirc	\bigcirc		\bigcirc
IP Rating	IP65	IP67	IP67	IP67	IP67
IO-Link		ð IO -Link®	😵 IO-Link®	😵 IO-Link®	
Wireless					
Modular Construction					



TL50



TL70 Wireless

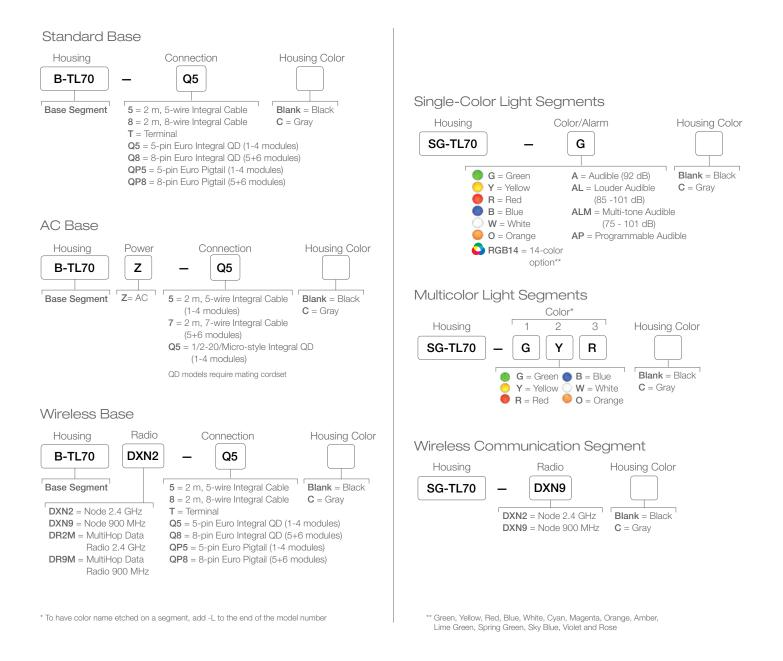


CL50

TL70 Tower Lights

- 70 mm diameter with bright, colored LEDs for long range visibility
- Light segments appear gray when off to eliminate false indication from ambient light
- Modular design and simple wiring for fast field configuration; preassembled models also available
- Rugged, water-resistant IP65 housing with UV stabilized material
- Top-mounted audible modules from 75 to 101 dB, including multi-tone and programmable audible models allow for custom alerts or announcements; all work with the same standard bases
- Wireless base and segment models quickly enable remote monitoring and control of status lights; unleash IIOT capability
- Match your machine with a choice of black or gray housing

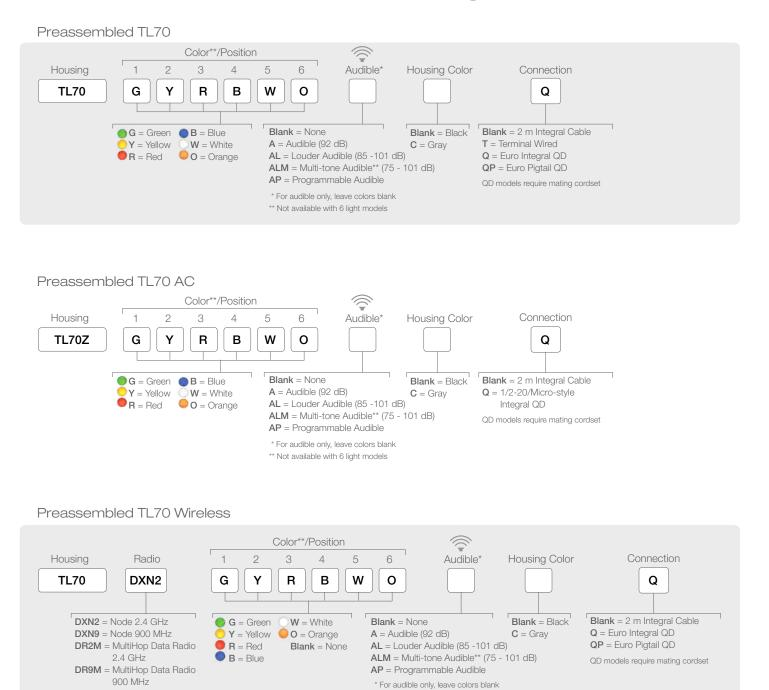
Build Your Own Tower Light





The wireless communication segment quickly twists onto any TL70 base, enabling remote monitoring and control without requiring constant power or expensive wiring.

Order a Preassemble Tower Light



** Not available with 6 light models



Color Count	AC Tower Height (H)	AC Tower Height with Audible (H)	DC Tower Height (H)	DC Tower Height with Audible (H)
1	155.6 mm	212.3 mm	87.6 mm	144.3 mm
2	205.3 mm	262.0 mm	137.3 mm	194.0 mm
3	255.0 mm	311.7 mm	187.0 mm	243.7 mm
4	304.7 mm	361.4 mm	236.7 mm	293.4 mm
5	354.4 mm	411.1 mm	286.4 mm	343.1 mm
6	404.1 mm	NA	336.1 mm	NA

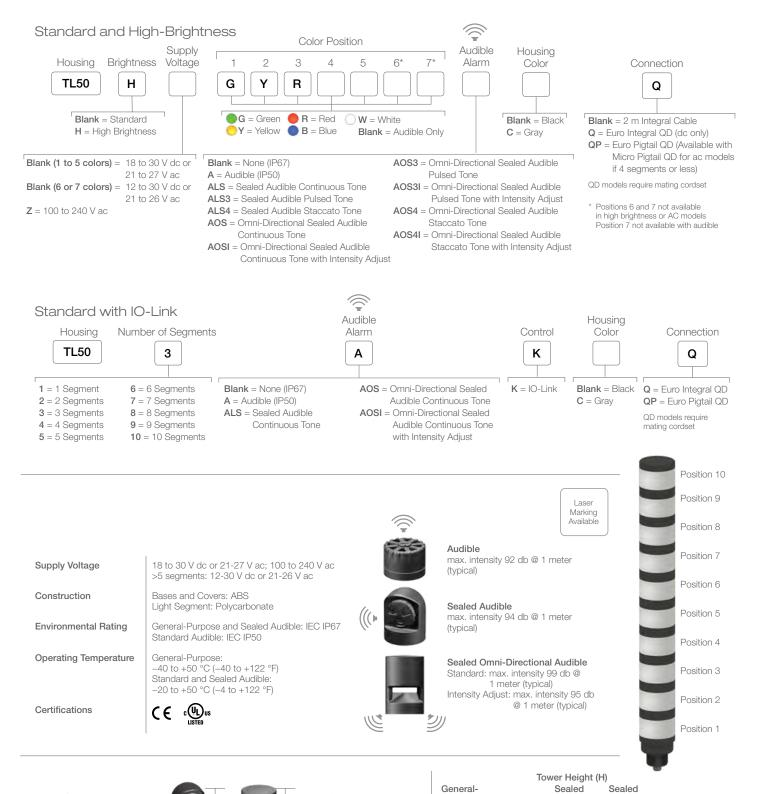
Supply Voltage	12 to 30 V dc 100 to 240 V ac		
Construction	Bases and Covers: Polycarbonate Light Segment: Polycarbonate		
Environmental Rating	IP65		
Operating Temperature	–40 to +50 °C (–40 to +122 °F)		
Certifications	CE CULISTED		



TL50 Tower Lights

- Available in models featuring IO-Link communication for easy integration into most industrial networks and remote control and monitoring of light and audible segments in the fixture
- Built-to-order configure your model today using our online tool
- Installs directly on machine quickly and easily with pre-wired or quickdisconnect options no assembly required
- Features a completely self-contained design no controller needed
- Displays up to 7 colors in a single tower choice of 10 colors in standard brightness and 5 colors in high brightness tower lights
- Allows multiple lights to be on simultaneously
- Eliminates false indication from ambient light; indicators appear gray when off
- Available in Universal AC Voltage models







Purpose

_	Purpose IP67	Audible IP50	Audible IP67	Omni- Directional	100 to 240 V AC
0	—	92.0 mm	74.4 mm	88.4 mm	
1	61.2 mm	92.0 mm	115.1 mm	129.1 mm	Add 69 mm
2	101.9 mm	132.7 mm	155.8 mm	169.8 mm	to any of these
3	142.6 mm	173.4 mm	196.5 mm	210.5 mm	heights to get total height
4	183.3 mm	214.1 mm	237.2 mm	251.2 mm	
5	224.0 mm	254.8 mm	277.9 mm	291.1 mm	
6	264.7 mm	298.5 mm	318.6 mm	332.6 mm	
7	305.4 mm	339.2 mm	359.3 mm	373.3 mm	Area in gray
8	346.1 mm	379.9 mm	400.0 mm	414.0 mm	are IO-Link
9	386.8 mm	420.6 mm	440.7 mm	454.7 mm	models only. Not available
10	427.5 mm	461.3 mm	481.4 mm	495.4 mm	in AC.

Accessories are listed on pages 61

Directional

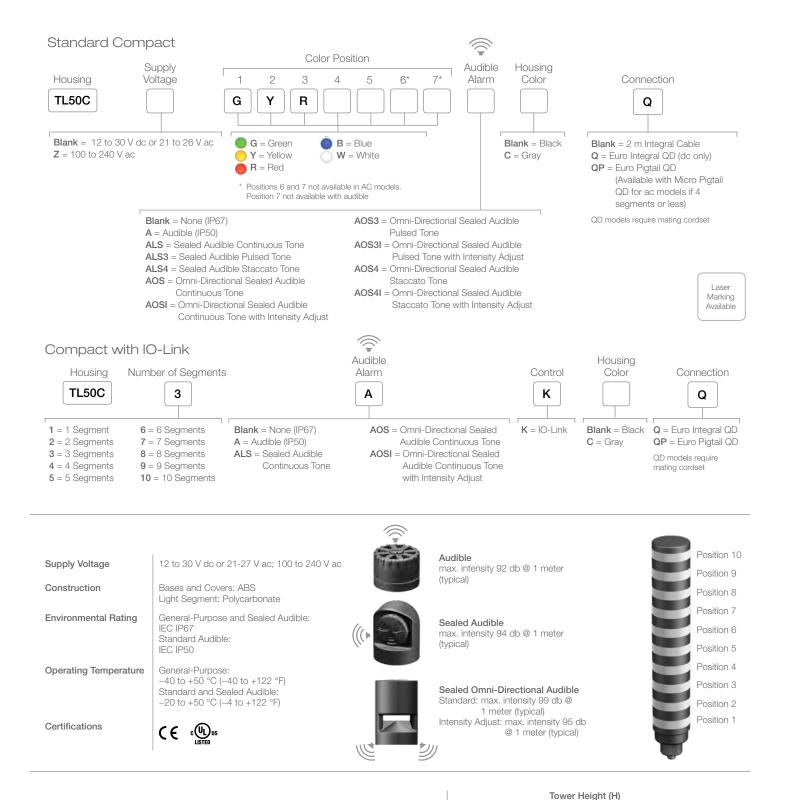
ANINE



TL50C Compact Tower Lights

- Ideal for status indication on small to mid-size pieces of equipment
- Displays up to five stacked colors in one tower with universal ac voltage and up to seven stacked colors in one tower with standard dc voltage
- Half the height of standard TL50 models
- Bright, uniform lighted segments with 10 color choices available
- Available with standard, sealed or Omni-Directional audible
- Compact, sleek, rugged design with IP67 models available
- DC models work down to 12 volts, allowing for use in battery-powered mobile equipment





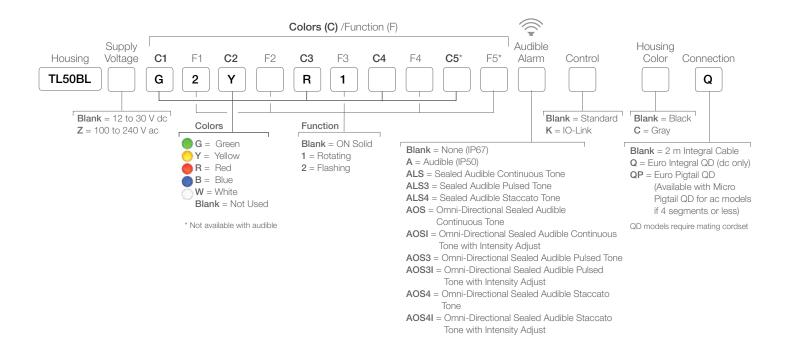


_	General- Purpose IP67	Audible IP50	Sealed Audible IP67	Sealed Omni- Directional	100 to 240 V AC	
1	46.2 mm	77.1 mm	100.2 mm	114.2 mm		
2	72.0 mm	102.9 mm	126.0 mm	140.0 mm		
3	97.8 mm	128.7 mm	151.8 mm	165.8 mm	Add 69 mm to any of these	
4	123.6 mm	154.5 mm	177.6 mm	191.6 mm	heights to get	
5	149.4 mm	180.3 mm	203.4 mm	217.4 mm	total height	
6	175.2 mm	206.1 mm	229.2 mm	243.4 mm		
7	201.0 mm	231.9 mm	255.0 mm	269.2 mm	Area in gray	
8	226.8 mm	257.7 mm	280.8 mm	295.0 mm	are IO-Link	
9	252.6 mm	283.5 mm	306.6 mm	320.8 mm	models only. Not available	
10	278.4 mm	309.3 mm	332.4 mm	346.6 mm	in AC.	

TL50BL Beacon Tower Lights

- Housing is UV stabilized, making it suitable for use in outdoor environments
- Highly visible indication for indoor or outdoor applications
- Compact, stylish design with rotating and flashing options
- Audible alert: continuous, pulsed and staccato models available
- Omni-Directional audible models provide clear annunciation in the noisiest environments
- Models available with rugged, water-resistant IP67 housing





Supply Voltage	12 to 30 V dc or 21-27 V ac 100 to 240 V ac	Audible max. intensity 92 db @ 1 meter (typical)	Position 5
Construction	Bases and Covers: ABS Light Segment: Polycarbonate	Sealed Audible	Position 4
Environmental Rating	General-Purpose and Sealed Audible: IEC IP67 Standard Audible: IEC IP50	max. intensity 94 db @ 1 meter (typical)	Position 3
Operating Temperature	General-Purpose: -40° to +50° C (-40° to +122° F) Standard and Sealed Audible:	Sealed Omni-Directional Audible Standard: max. intensity 99 db @	Position 2 Position 1
Certifications	-20° to +50° C (-4° to +122° F)	1 meter (typical) Intensity Adjust: max. intensity 95 db @ 1 meter (typical)	Position 1



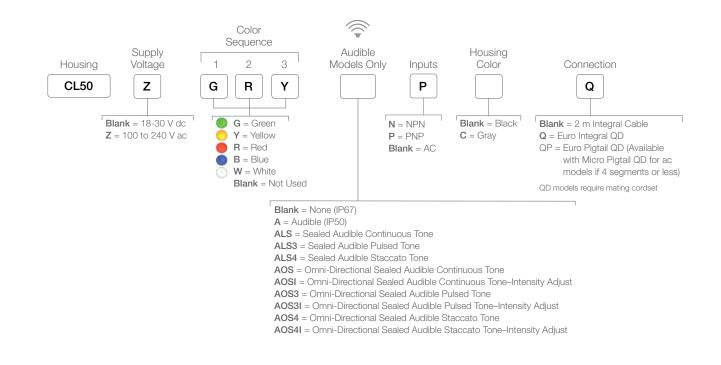
	Tower Height (H)					
Color Count	General- Purpose IP67	Audible [†] IP50	Sealed Audible IP67	Sealed Omni- Directional	100 to 240 V AC	
1	46.2 mm	77.1 mm	100.2 mm	114.2 mm		
2	72.0 mm	102.9 mm	126.0 mm	140.0 mm	Add 69 mm to any of these heights	
3	97.8 mm	128.7 mm	151.8 mm	165.8 mm		
4	123.6 mm	154.5 mm	177.6 mm	191.6 mm	to get total height	
5	149.4 mm	_	_	_	0	

+ Tower Height (H) with top unscrewed approximately 3.5 mm to allow sound to escape



CL50 Column Lights

- Rugged, cost-effective, and easy-to-install multicolor indicators
- Illumination provides easy-to-see operator guidance and equipment status indication at long distances
- One-, two-, or three-color models available
- The LED light sources provide long life with low power consumption
- 100 to 240 V ac operation or 18 to 30 V dc operation
- Compact devices are completely self-contained—no controller needed—and IEC IP67 rated
- Immune to EMI and RFI interference
- No assembly required









Cordsets for DC Models

4-Pin M12/Euro-Style use with 3-color models



5-Pin M12/Euro-Style use with 4-color models

Straight connector models listed; for right-angle models, add RA to the end of model number (example, MQDC1-506RA)

8-Pin M12/Euro-Style use with 5+ -color models

Straight connector models listed; for right-angle models, add RA to the end of model number (example, MQDC2S-806RA)

Cordsets for AC Models



4-Pin Micro-Style Straight connector models listed; for

5-Pin Micro-Style Straight connector models



MQAC2-415 MQAC2-430 9 m (30')

MQDC-406

MQDC-415

MQDC-430

MQDC1-506

MQDC1-530

MQDC2S-806

2 m (6.5') MQDC2S-815

MQDC2S-830

2 m (6.5')

5 m (15'

9 m (30')

2 m (6.5') MQDC1-515

5 m (15')

9 m (30')

5 m (15')

9 m (30')

MQAC2-506 2 m (6.5') MQAC2-515 5 m (15') MQAC2-530 9 m (30')

Mounting Brackets





SMB30MM

SMB30A





SMBAMS30P

SMB30RAVK

Sealed Right-Angle Brackets









LMB30RAC





FAULT

POWER ON

Laser Marking

LMBE12RAC

Light sections can be permanently marked with custom text or images

right-angle models, add RA to the end of model number (example, MQAC2-406RA)

bannerengineering.com

60

Accessories

Elevated Mount System (for TL70)



SA-M30 Black polycarbonate adapter/cover SA-M30C

Gray polycarbonate adapter/cover

SOP-E12-150A (150 mm) SOP-E12-300A (300 mm) SOP-E12-900A (900 mm) Black anodized aluminum pipe

SOP-E12-150AC (150 mm) SOP-E12-300AC (300 mm) SOP-E12-900AC (900 mm) Clear anodized aluminum pipe

SOP-E12-150SS (150 mm) SOP-E12-300SS (300 mm) SOP-E12-900SS (900 mm) 304 stainless steel pipe

SA-E12M30 Black Acetal mounting base SA-E12M30C

White UHMW mounting base SA-F12

Black Zinc mounting base

Elevated Mount System (for other models)



SA-M30TE12

Black Acetal adapter/cover SA-M30TE12C White UHMW adapter/cover

SOP-E12-150A (150 mm) SOP-E12-300A (300 mm) SOP-E12-900A (900 mm) Black anodized aluminum pipe

SOP-E12-150AC (150 mm) SOP-E12-300AC (300 mm) SOP-E12-900AC (900 mm) Clear anodized aluminum pipe

SOP-E12-150SS (150 mm) SOP-E12-300SS (300 mm) SOP-E12-900SS (900 mm) 304 stainless steel pipe

SA-E12M30 Black Acetal mounting base SA-E12M30C

White UHMW mounting base SA-F12

Black Zinc mounting base





& pull out

2. Adjust angle

3. Push in & replace screws 4. Complete

Additional accessories are available at bannerengineering.com